

The Leader in Stainless Steel Conduit Systems

H

Product Catalog

calbrite.com

calpipe.com

The Leader in Stainless Steel Conduit

Calbrite

Broadest Selection. Better Response. Best Performance.

Headquartered in Hobart, IN, Calbrite[™] is the leading name in stainless steel conduit systems for harsh and corrosive environments. We provide the largest stainless steel conduit systems offering in the industry, with over 2,800 SKU's manufactured to strict guidelines set forth by UL and NEMA. Many of our products are ARRA-compliant.

Calbrite supports its customers throughout the USA and Canada from three manufacturing and distribution centers in the USA. Calbrite is committed to providing quality products with the shortest lead times, combined with friendly, personal, and reliable service. If you have a need for a unique product, or need a product converted to stainless steel, we can work with you to develop custom products quickly and at a competitive price.

Our quality assurance program complies with industry standards established by Underwriters Laboratories (UL), ANSI and NEMA.

UL[®] listings:

- Approval file number for stainless steel rigid conduit, nipples, elbows and couplings is E230584 (ANSI / UL 6A / cUL 6A)
- Approval file number for stainless steel EMT is E315441 (ANSI / UL 797A / cUL 797A)
- Approval file number for stainless steel IMC is E363502 (ANSI / UL 1242A / cUL 1242A)
- Approval file number for stainless steel conduit bodies and device boxes is E307133 (ANSI / UL 514A / cUL 514A)
- Approval file number for stainless steel locknuts is E308159 (ANSI / UL 514B / cUL 514B)
- Approval file number for stainless steel three piece couplings is E472077 (ANSI / UL 514B / cUL 514B)
- Approval file number for stainless steel explosion fittings is E468171 (ANSI UL 1203 / CSA C22.2-25 & 30)
- Approval file number for stainless steel pulling elbows is E308159 (ANSI UL 514B / CSA C22.2-18.3-12)
- Approval file number for stainless steel grounding bushings is E352416 (ANSI / UL 467, 514B, 486A, 486B / CSA C22.2-41, 18.3, 65-13)

The durability, cost-effectiveness, and design flexibility makes Calbrite's stainless steel the preferred choice for a range of applications and industries.

Food and Beverage



Our stainless steel conduit, fittings, and applicable accessories are ideal for food and beverage processing applications due to stainless steel's ability to stand up to the often acidic content of wash-down chemicals commonly used in these environments. Cleaning agents and chemical disinfectants can quickly corrode other equipment, promoting bacterial growth and enabling food contamination. Stainless steel is a safer, more hygienic choice in these applications as it provides resistance to pitting and stress corrosion cracking, and is easily sterilized to prevent bacterial growth.

- There are typically three constants and requirements when working with food or beverage processing work stations and equipment: extremely easy to clean, corrosion and damage resistance, and easy to sanitize. Cleanliness and hygiene are critical in these environments, and stainless steel has proven to have a wide range of preferred qualities in comparison to traditional conduit systems used, such as galvanized, aluminum and PVC Coated.
- The smooth polished surface of Calbrite's stainless steel conduit and fittings not only promotes cleanliness, but also greatly reduces the risk of corrosion.

Pharmaceutical, Petrochemical, and Chemical Industries



Stainless steel resists corrosion in aqueous, gaseous and high-temperature environments, maintains its mechanical properties in all temperatures and its long-term value attribute allows for substantial cost savings. In these applications, use of acidic, toxic and flammable chemical combinations can rapidly deteriorate traditional conduit systems.

Stainless steel's corrosion-resistance, weld ability, strength, ductility, fabrication versatility and composition stability can significantly guard against product contamination. It is also important that the surfaces of the conduit and fittings are smooth, easy to maintain and clean, to minimize microbial contamination, reduce corrosion and prevent the adherence of particulates to the surfaces of the equipment and product.

Systems for Harsh Environments



Pulp and Paper

In pulp and paper applications, stainless steel is used extensively because of its good mechanical properties and its resistance to liquor used in the process. These benefits will become even more of a priority as pulp mills move into the realm of biorefineries.

Stainless steel's properties prevent contamination of the end product and are resistant to process corrosion. Although the process is mostly standard at all mills, there can be small mill-to-mill differences that may affect levels of corrosion. Stainless steel is able to withstand these differences in a stable, uniform manner that makes it the most reliable choice for these applications.

Some of the more common applications for stainless steel conduit in the pulp and paper industry include:

- Batch and continuous digesters
- Brown stock washers
- Black liquor equipment and tanks and recovery circuits
- Bleach plant
- Lime kiln (for high temperature properties)
- Air and water pollution control equipment
- Waste paper recycling
- Stock preparation equipment
- Paper machines including suction rolls



Water and Waste Water

In recent years, the use of stainless steel in water and wastewater treatment plants (WWTP) has grown significantly, as type 304 and 316 grades are increasingly utilized as standard materials of construction due to superior performance and costsaving factors. A WWTP is a complex, sophisticated system with a high-level of standards for the entire plant, including technical installations. The materials needed to construct a WWTP must be able to withstand the wide range of corrosive conditions.

For a clean, environmentally safe and cost-effective plant, there is no better material than stainless steel. Stainless steel will improve efficiency, reduce maintenance, and in many cases, provide the most cost-effective solution. Benefits to this industry include:

- Corrosion resistance to a wide range of waters, chemicals, such as Hydrogen Sulphide (H2S)
- A protective layer forms naturally on all stainless steels because of the inclusion of chromium.
 Even if damaged and oxygen is present, the invisible passive layer "self-heals" and protects the steel from corrosion, ensuring a long life
- Stainless steel is not harmful to people during its production or use, recycling and ultimate disposal
- Good strength and ductility
- Ease of fabrication
- Lightweight and easy to transport
- Availability in a wide range of product forms
- Durability
- Fully recyclable

Transportation / Infrastructure

Structure owners and users are becoming increasingly aware of the liabilities and the costs of corrosion. Carrying out remedial work particularly on highway structures, bridges and tunnels has led to a renewed interest in the use of stainless steel reinforcement, to minimize the risk of corrosion to structures exposed to marine / coastal environments, road de-icing salts, chlorides, and other harsh elements. The use of stainless steel conduit systems drastically reduces or even eliminates the need for difficult future maintenance.

Power Plants, Energy and Power Generation



Whether the form of energy production is nuclear, fossil or renewable, the safety and long term value are the utmost concerns for energy and power generation companies with the nuclear power industry requiring absolute reliability. These characteristics are provided by high quality stainless steel.

Stainless steel is now extensively used in the power generation industry to combat corrosion, particularly at elevated temperatures. In particular, type 304 & 316 stainless are used for high temperature, strength and oxidation resistance in fossil fuelled power plants.

The nuclear power industry also uses large quantities of stainless, often specified for both power generation and radiation containment. Steam and gas turbines also use stainless because of its corrosionresistant and heat-resistant qualities.

Stainless Steel in Harsh Environments

Non-corrosive - Durable - UL Listed

Stainless steel is the highest quality, most durable, easiest to install, UL Listed conduit material available. Corrosion damages equipment, which results in downtime and expensive maintenance and repairs. That is why stainless steel conduit systems designed for harsh environments are the material of choice for a wide range of industries.



- Corrosion-resistance. Both 304 and 316 stainless steel alloys provide excellent resistance to corrosives at extreme temperatures and in most industrial environments. When scratched, stainless steel's exposed metal "self-heals", oxidizing over the abrasion to protect against further corrosion.
- Longevity. The durability of a stainless steel conduit system, frequently in excess of 50 years, reduces the need for costly maintenance or replacement needs, providing long-term protection for your facility and optimizing your equipment investment.
- Lowest total cost of ownership. For many applications, stainless steel has the lowest maintenance cost and the lowest total lifecycle cost of any other UL Listed conduit material. This is due to the durability of stainless steel. It will outlast other materials, require little, if any maintenance, and is easy to install (contractors only need their standard tools).
- Environmentally-friendly. Stainless steel retains structural and anti-corrosive properties in temperatures ranging from cryogenic to hundreds of degrees and does not burn and emit dangerous smoke and carcinogens. Additionally, stainless steel is recyclable.
- Easy to install. Calbrite stainless steel conduit and fittings do not require installers to use special tools or labor-intensive procedures for installation, and stainless is in full NEC compliance for all facilities.

The Calbrite Difference

Known for our custom machining and fabrication capabilities and developing products that meet specific customer requirements, we take pride in being able to listen and understand our customers' special requests and quickly respond with solutions designed to meet their needs. With manufacturing and distribution centers in Indiana, California and Florida, we have established a customer-centric product development process that enables us to react and respond to custom requirements with the shortest lead times in the industry.

If you do not find the exact part you are looking for in our product catalog, call us (800) 536-2248 and we'll develop a special solution for you...fast.





Table Of Contents

STAINLESS STEEL CONDUIT, ELBOWS AND NIPPLES

Rigid Conduit.	6
Nipples	6
IMC Conduit.	7
EMT Conduit	7
Rigid Elbows	8
EMT Elbows.	8

STAINLESS STEEL CONDUIT FITTINGS

Compression Fittings
EMT Compression Fittings9
EMT Set Screw Fittings9
Flex Conduit
Flexible Connectors
3-Piece Couplings
Couplings
Grounding Hubs
Line Terminator Hubs
GUAT & GUAX Explosion Proof Outlet Boxes
UNY Explosion Proof Union
EYS Explosion Proof Sealing Fitting11
Conduit Bodies – Form 8 Style
C & X Conduit Bodies - Form 8 Style

CALSTRUT™ STAINLESS STEEL STRUT

Slotted Strut	13
Solid Strut	13
Back-to-Back Strut	13
Post Bases for Channel	13
Food Grade Channel	13

STAINLESS STEEL STRUT ACCESSORIES

4-Hole Flat Angle Plate 14
4-Hole Splice Plate14
3-Hole Flat Angle Plate14
Cross Plate
Tee Plate
4-Hole & 2-Hole Angle Bracket14
Saddle Washers14
Channel Nuts with Spring14
U-Fitting14
Wall Spacers14
L-Bracket14
Hanger Rod14

STAINLESS STEEL CORD GRIP CONNECTORS

Cord Grip Connectors

STAINLESS STEEL DEVICE BOXES

FS Single Gang Box

FDC Single Gang Box1	16
FDCC & FSCC Single Gang Boxes	16
FSCT & FDCT Single Gang Boxes	16
FD Single Gang Box1	16
FDC Double Gang Box	16
FDX & FSX Single Gang Boxes	16
In-Use Covers1	16
Device Box Covers & Plates	16

STAINLESS STEEL ACCESSORIES

Locknuts
Standard, Lock, & Fender Washers17
Grounding Locknuts
Hex Nuts
Square Washers
Hex Head Cap Screws
Slotted Machine Screws17
Split Ring Clamps18
Split Ring Extensions
Split Ring Mounting Plates
Right Angle Clamps
Beam Clamps
Parallel Clamps
Right Angle Beam Clamps
Strut Clamps
Clamp Backs & Clamp Back Spacers
2-Hole Straps & 1-Hole Straps
Conduit Hangers

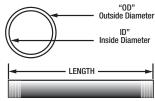
MISCELLANEOUS

Counter Sunk Hex Plugs	20
Box Connectors	20
Threaded Conduit Caps	20
Face Bushings	20
Conduit Body Cover, Gasket & Screw Sets	20
Threaded Rod	21
Rod Couplings	21
Wedge & Drop-In Anchors	21
Wall Flanges & Floor Flanges	21
U-Bolts	21
Drain Plugs	22
Thread Covers	22
Ground Rod	22
Grounding Bushings	22
Pulling Elbows	22
Tubing and Tube Fittings	22
Additional Resources	23

STAINLESS STEEL RIGID CONDUIT

		Diamete	ers		10' Length w/	/ Coupling	5' Length w/	Coupling
Trade Size	Metric Size	OD	ID	Wt./Ft.	Туре 304	Туре 316	Туре 304	Туре 316
1⁄2"	16	0.840"	0.622"	0.82	S40510CT00	S60510CT00	S40505CT00	S60505CT00
3⁄4"	21	1.050"	0.824"	1.09	S40710CT00	S60710CT00	S40705CT00	S60705CT00
1"	27	1.315"	1.049"	1.61	S41010CT00	S61010CT00	S41005CT00	S61005CT00
1-1⁄4"	35	1.660"	1.380"	2.18	S41210CT00	S61210CT00	S41205CT00	S61205CT00
1-1⁄2"	41	1.900"	1.610"	2.63	S41510CT00	S61510CT00	S41505CT00	S61505CT00
2"	53	2.375"	2.067"	3.50	S42010CT00	S62010CT00	S42005CT00	S62005CT00
2-1⁄2"	63	2.875"	2.469"	5.59	S42510CT00	S62510CT00	S42505CT00	S62505CT00
3"	78	3.500"	3.068"	7.27	S43010CT00	S63010CT00	S43005CT00	S63005CT00
4"	103	4.500"	4.026"	10.08	S44010CT00	S64010CT00	S44005CT00	S64005CT00
5"	129	5.563"	5.073"	14.61	S45010CT00	S65010CT00	S45005CT00	S65005CT00
6"	155	6.625	6.093"	18.97	S46010CT00	S66010CT00	S46005CT00	S66005CT00





Calbrite[™] stainless steel rigid conduit is manufactured in type 304 and 316 stainless to meet stringent sanitary requirements and withstand harsh corrosive environments. The conduit is polished to a bright, easily maintainable finish that allows for minimal cleaning, enhances the appearance, and improves the surface's resistance to pitting & bacterial corrosion in CIP (clean-in-place) and SIP (sterilize-in-place) systems.

Calbrite stainless steel rigid conduit is highly resistant to damage from impact. Easy to cut, form and join, stainless steel conduit avoids the labor-intensive procedures that come with PVC-coated installation. No special tools or complicated maintenance and repair procedures are required. In addition to the ease of installation and maintenance, stainless steel is 100% recyclable. Standard rigid conduit threads allow for trouble-free installations.

* Trade sizes 1/2" to 6"

* Includes one coupling with each length purchased

* Custom lengths and diameters are available

* Conduit is domestically manufactured in our USA manufacturing facilities

USA and Canada standard UL6A File # E230584 American National Standards Institute (ANSI) specification C80.1

Compliances: Underwriter Laboratories Listed for

Type 304 SS c(VL) us										
Trade Size	Close	1-1⁄2"	2"	2-1⁄2 "	3"	3-1⁄2"	4"	5"	6"	
1⁄2"	S405CLCN00	S40515CN00	S40520CN00	S40525CN00	S40530CN00	S40535CN00	S40540CN00	S40550CN00	S40560CN00	
3⁄4"	S407CLCN00	S40715CN00	S40720CN00	S40725CN00	S40730CN00	S40735CN00	S40740CN00	S40750CN00	S40760CN00	
1"	S410CLCN00		S41020CN00	S41025CN00	S41030CN00	S41035CN00	S41040CN00	S41050CN00	S41060CN00	
1-1⁄4"	S412CLCN00		S41220CN00	S41225CN00	S41230CN00	S41235CN00	S41240CN00	S41250CN00	S41260CN00	
1-1⁄2"	S415CLCN00		S41520CN00	S41525CN00	S41530CN00	S41535CN00	S41540CN00	S41550CN00	S41560CN00	
2"	S420CLCN00				S42030CN00	S42035CN00	S42040CN00	S42050CN00	S42060CN00	
2-1⁄2"	S425CLCN00							S42550CN00	S42560CN00	
3"	S430CLCN00							S43050CN00	S43060CN00	
4"	S440CLCN00							S44050CN00	S44060CN00	

Type 316 S	S	c (u) us							
Trade Size	Close	1-1⁄2"	2"	2-1⁄2 "	3"	3-1/2"	4"	5"	6"
1⁄2"	S605CLCN00	S60515CN00	S60520CN00	S60525CN00	S60530CN00	S60535CN00	S60540CN00	S60550CN00	S60560CN00
3⁄4"	S607CLCN00	S60715CN00	S60720CN00	S60725CN00	S60730CN00	S60735CN00	S60740CN00	S60750CN00	S60760CN00
1"	S610CLCN00		S61020CN00	S61025CN00	S61030CN00	S61035CN00	S61040CN00	S61050CN00	S61060CN00
1-1⁄4"	S612CLCN00		S61220CN00	S61225CN00	S61230CN00	S61235CN00	S61240CN00	S61250CN00	S61260CN00
1-1⁄2"	S615CLCN00		S61520CN00	S61525CN00	S61530CN00	S61535CN00	S61540CN00	S61550CN00	S61560CN00
2"	S620CLCN00				S62030CN00	S62035CN00	S62040CN00	S62050CN00	S62060CN00
2-1⁄2"	S625CLCN00							S62550CN00	S62560CN00
3"	S630CLCN00							S63050CN00	S63060CN00
4"	S640CLCN00							S64050CN00	S64060CN00

* Contact factory for 5" and 6" Conduit Nipple info.

STAINLESS STEEL IMC CONDUIT @

Threaded I	Threaded IMC Conduit					
Trade Size	Metric Size	Outside Dia.	Inside Dia.	Wt./Ft.	Туре 304	Туре 316
1⁄2"	16	0.815"	0.660"	0.62	S50510CTWT	S70510CTWT
3⁄4"	21	1.029"	0.864"	0.84	S50710CTWT	S70710CTWT
1"	27	1.290"	1.120"	1.19	S51010CTWT	S71010CTWT
1-1⁄2"	41	1.883"	1.703"	1.94	S51510CTWT	S71510CTWT
2"	53	2.360"	2.170"	2.56	S52010CTWT	S72010CTWT

Non-Threaded IMC Conduit

Trade Size	Metric Size	Outside Dia.	Inside Dia.	Wt./Ft.	Туре 304	Туре 316
1/2"	16	0.815"	0.660"	0.62	S50510CT00	S70510CT00
3/4"	21	1.029"	0.864"	0.84	S50710CT00	S70710CT00
1"	27	1.290"	1.120"	1.19	S51010CT00	S71010CT00
1-1/2"	41	1.883"	1.703"	1.94	S51510CT00	S71510CT00
2"	53	2.360"	2.170"	2.56	S52010CT00	S72010CT00

c(UL)us

Stainless steel IMC conduit is often specified in corrosive environments where it's subject to harsh chemical treatments or wash-downs due to its lighter weight, precise tolerances, and ease of installation.

Stainless IMC conduit is more impact resistant compared to stainless EMT conduit, and is 100% recyclable.

Calbrite's IMC conduit is manufactured with or without threads. The non-threaded conduit is joined together by utilizing compression fittings, and the threaded conduit can be used with standard threaded couplings, allowing for lowered costs and simplified installations.

* Custom lengths available

* Trade sizes ½", ¾", 1", 1-½", 2"

* Conduit is domestically manufactured in our USA manufacturing facilities * Underwriter Laboratories listed for USA and Canada standard 1242A - File # E363502

STAINLESS STEEL EMT CONDUIT

EMT Conduit

	Diamete	ers		10' Length		5' Le	ngth
Trade Size	0.D.	I.D.	Wt./Ft.	Туре 304	Туре 316	Туре 304	Туре 316
1⁄2"	0.706"	0.622"	0.30	S10510CT00	S20510CT00	S10505CT00	S20505CT00
3⁄4"	0.922"	0.824"	0.50	S10710CT00	S20710CT00	S10705CT00	S20705CT00
1"	1.163"	1.050"	0.68	S11010CT00	S21010CT00	S11005CT00	S21005CT00
1-1⁄4"	1.510"	1.380"	1.00	S11210CT00	S21210CT00	S11205CT00	S21205CT00
1-1⁄2"	1.740"	1.610"	1.10	S11510CT00	S21510CT00	S11505CT00	S21505CT00
2"	2.200"	2.067"	1.40	S12010CT00	S22010CT00	S12005CT00	S22005CT00

Calbrite's stainless steel EMT conduit and fittings combine strength with ductility, resulting in a lightweight and easy-to-handle conduit assembly. EMT conduit can be installed indoors and outdoors in accordance with NEC [®], providing it will not be subject to severe physical damage during and after installation.

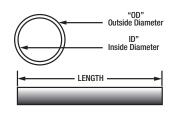
Calbrite's stainless steel EMT conduit provides superior performance in applications subject to corrosive environments, harsh chemical treatments, and required wash-downs. In addition to the ease of installation and maintenance, stainless steel is 100% recyclable. Calbrite EMT conduit enhances the appearance and the surface's resistance to pitting & bacterial corrosion in CIP (clean-in-place) and SIP (sterilize-in-place) systems.

* Trade sizes 1/2" - 2"

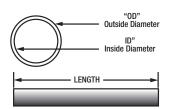
* Underwriter Laboratories Listed for USA and Canada standard UL797A - File # E315441







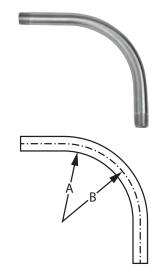




^{*} Conduit is domestically manufactured in our USA manufacturing facilities

STAINLESS STEEL RIGID ELBOWS (Type 304 & 316)

Standard Radius Elbows 90°			c(U)us				
Trade Size	Metric Size	Outside Dia.	Inside Dia.	A	В	Type 304 Part Number	Type 316 Part Number
1⁄2"	16	0.840"	0.622"	3.79"	4.00"	S40590EL00	S60590EL00
3⁄4"	21	1.050"	0.824"	3.94"	4.50"	S40790EL00	S60790EL00
1"	27	1.315"	1.049"	5.05"	5.75"	S41090EL00	S61090EL00
1-1⁄4"	35	1.660"	1.380"	6.38"	7.25"	S41290EL00	S61290EL00
1-1⁄2"	41	1.900"	1.610"	7.26"	8.25"	S41590EL00	S61590EL00
2"	53	2.375"	2.067"	8.27"	9.50"	S42090EL00	S62090EL00
2-1⁄2"	63	2.875"	2.469"	9.02"	10.50"	S42590EL00	S62590EL00
3"	78	3.500"	3.068"	11.21"	13.00"	S43090EL00	S63090EL00
4"	103	4.500"	4.026"	13.71"	16.00"	S44090EL00	S64090EL00



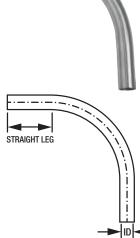
Standard Radius Elbows 45°			c (VL) us					
Trade Size	Metric Size	Outside Dia.	Inside Dia.	A	В	Type 304 Part Number	Type 316 Part Number	
1/2"	16	0.840"	0.622"	3.79"	4.00"	S40545EL00	S60545EL00	
3⁄4"	21	1.050"	0.824"	3.94"	4.50"	S40745EL00	S60745EL00	
1"	27	1.315"	1.049"	5.05"	5.75"	S41045EL00	S61045EL00	
1-1⁄4"	35	1.660"	1.380"	6.38"	7.25"	S41245EL00	S61245EL00	
1-1⁄2"	41	1.900"	1.610"	7.26"	8.25"	S41545EL00	S61545EL00	
2"	53	2.375"	2.067"	8.27"	9.50"	S42045EL00	S62045EL00	
2-1⁄2"	63	2.875"	2.469"	9.02"	10.50"	S42545EL00	S62545EL00	
3"	78	3.500"	3.068"	11.21"	13.00"	S43045EL00	S63045EL00	
4"	103	4.500"	4.026"	13.71"	16.00"	S44045EL00	S64045EL00	

*Large radius rigid stainless elbows are available upon request in 24", 36", 48" and 60" *Contact factory for 5" and 6" Conduit Elbow info.

STAINLESS STEEL EMT ELBOWS

Standard Radius Elbows 90°			c(UL)us					
Trade Size	Outside Dia.	Inside Dia.	Min. Radius	Straight Leg Each End	Type 304 Part Number	Type 316 Part Number		
1⁄2"	0.706"	0.622"	4"	2"	S10590EL00	S20590EL00		
3⁄4"	0.922"	0.824"	4-1/2"	2"	S10790EL00	S20790EL00		
1"	1.163"	1.050"	5-¾"	2"	S11090EL00	S21090EL00		

Standard Radius Elbows 45°			c (U) us					
Trade Size	Outside Dia.	Inside Dia.	Min. Radius	Straight Leg Each End	Type 304 Part Number	Type 316 Part Number		
1⁄2"	0.706"	0.622"	4"	2"	S10545EL00	S20545EL00		
3⁄4''	0.922"	0.824"	4-1/2"	2"	S10745EL00	S20745EL00		
1"	1.163"	1.050"	5-¾"	2"	S11045EL00	S21045EL00		



► OD

*IMC elbows are also available upon request

*Contact factory for 1-1/4" - 2" EMT Elbow info.

STAINLESS STEEL COMPRESSION FITTINGS (Type 316SS)

Male Compression Connectors			NEMA4X			
Trade Size	Metric Size	Wt. (lbs)	A	В	Part Number	
1⁄2"	16	0.17	1.725"	1.200"	S60500MC00	
3⁄4"	21	0.28	1.920"	1.450"	S60700MC00	
1"	27	0.40	2.000"	1.750"	S61000MC00	
1-1⁄2"	41	0.71	2.250"	2.390"	S61500MC00	
2"	53	1.12	2.530"	2.950"	S62000MC00	

Compressi		NEMA4X			
Trade Size	Metric Size	Wt. (lbs)	A	В	Part Number
1⁄2"	16	0.28	2.150"	1.200"	S60500CC00
3⁄4"	21	0.42	2.400"	1.450"	S60700CC00
1"	27	0.60	2.650"	1.750"	S61000CC00
1-1⁄2"	41	1.04	3.000"	2.390"	S61500CC00
2"	53	1.63	3.000"	2.920"	S62000CC00

 * Compatible for use with stainless steel IMC and rigid conduit

STAINLESS STEEL EMT COMPRESSION FITTINGS (Type 316SS)

EMT Male Compression Connectors			NEMA4X			
Trade Size	Metric Size	Wt. (lbs)	A	В	Part Number	
1⁄2"	16	0.11	1.620"	1.050"	S20500MC00	
3⁄4"	21	0.15	1.700"	1.250"	S20700MC00	
1"	27	0.23	1.840"	1.540"	S21000MC00	
1-1⁄4"	35	0.33	1.850"	1.925"	S21200MC00	
1-1⁄2"	41	0.43	2.050"	2.250"	S21500MC00	
2"	53	0.59	2.140"	2.750"	S22000MC00	

EMT Comp	NEMA4X				
Trade Size	Metric Size	Wt. (lbs)	A	В	Part Number
1⁄2"	16	0.16	2.100"	1.050"	S20500CC00
3⁄4"	21	0.21	2.100"	1.250"	S20700CC00
1"	27	0.31	2.200"	1.550"	S21000CC00
1-1⁄4"	35	0.47	2.500"	1.930"	S21200CC00
1-1⁄2"	41	0.65	2.700"	2.250"	S21500CC00
2"	53	0.87	2.770"	2.750"	S22000CC00

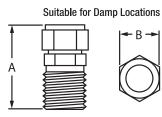
* Compatible for use with stainless steel EMT conduit

EMT Set Screw Male Connectors						
Trade Size	Metric Size	Part Number Type 316S				
1⁄2"	16	S20500MCSS				
3⁄4"	21	S20700MCSS				
1"	27	S21000MCSS				
1-1⁄4"	35	S21200MCSS				
1-1⁄2"	41	S21500MCSS				
2"	53	S22000MCSS				

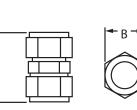
EMT Set Screw Couplings						
Trade Size	Metric Size	Part Number Type 316S				
1⁄2"	16	S20500CCSS				
3⁄4"	21	S20700CCSS				
1"	27	S21000CCSS				
1-¼"	35	S21200CCSS				
1-1⁄2"	41	S21500CCSS				
2"	53	S22000CCSS				



* Not suitable for damp locations







Suitable for Damp Locations

A





STAINLESS STEEL COMPRESSION FITTINGS

STAINLESS STEEL FLEXIBLE CONDUIT (Type 316SS)

Coated Flex Conduit 25' Length			NEMA4X Suitable for damp lo			damp locations
Trade Size	Metric Size	Outside Dia.	Inside Dia.	Bend	Wt. 25' Coil (lbs)	Part Number
1⁄2"	16	0.840"	0.610"	4-1⁄2"	5.50	S60500CTFC
3⁄4"	21	1.050"	0.790"	6"	7.00	S60700CTFC
1"	27	1.315"	1.010"	10"	9.00	S61000CTFC
1-1⁄4"	35	1.660"	1.330"	11"	11.00	S61200CTFC
1-1⁄2"	41	1.900"	1.520"	12"	12.00	S61500CTFC
2"	53	2.370"	2.060"	14"	20.00	S62000CTFC



Clear Coated Flex Conduit 25' Length			NEMA4X	Suitable for	able for damp locations	
Trade Size	Metric Size	Outside Dia.	Inside Dia.	Bend	Wt. 25' Coil (lbs)	Part Number
1⁄2"	16	0.840"	0.610"	4-1⁄2"	5.50	S60500CTCC
3⁄4"	21	1.050"	0.790"	6"	7.00	S60700CTCC
1"	27	1.315"	1.010"	10"	9.00	S61000CTCC
1-1⁄4"	35	1.660"	1.330"	11"	11.00	S61200CTCC
1-1⁄2"	41	1.900"	1.520"	12"	12.00	S61500CTCC
2"	53	2.370"	2.060"	14"	20.00	S62000CTCC



Bare Flex Conduit 25' Length

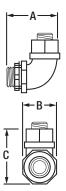
Trade Size	Metric Size	Outside Dia.	Inside Dia.	Bend	Wt. 25' Coil (lbs)	Part Number
1⁄2"	16	0.744"	0.610"	4"	4.50	S60500CTFX
3⁄4"	21	0.960"	0.790"	4-1⁄2"	5.50	S60700CTFX
1"	27	1.160"	1.010"	6"	7.00	S61000CTFX
1-1⁄4"	35	1.500"	1.330"	7-1⁄2"	8.50	S61200CTFX
1-1⁄2"	41	1.750"	1.520"	9"	10.00	S61500CTFX
2"	53	2.125"	2.020"	10"	13.00	S62000CTFX



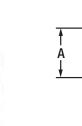
STAINLESS STEEL FLEXIBLE CONNECTORS (Type 316SS)

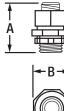
Flex Connecto	NEMA4X		S	uitable fo	r damp l	ocations	
Trade Size	Metric Size	Wt. (lbs)	Α	В	C	Part Nu	ımber
1⁄2"	16	0.27	1.950"	1.250"	2.150"	S60500	FC90
3⁄4"	21	0.50	2.250"	1.540"	2.630"	S60700	FC90
1"	27	0.72	2.800"	1.860"	3.000"	S61000	FC90
1-¼"	35	0.95	3.150"	2.250"	3.150"	S61200	FC90
1-1⁄2"	41	1.55	3.750"	2.580"	3.750"	S61500	FC90
2"	53	2.35	4.450"	3.050"	4.750"	S62000	FC90
Flex Connecto	or Male Straight	NEMA4X	14X Suitable for damp locations				
Trade Size	Metric Size	Wt. (lbs)	A	В	Part Nu	nber	
1⁄2"	16	0.17	1.530"	1.250"	S60500F	CS0	
3⁄4"	21	0.24	1.580"	1.540"	S60700F	CS0	
1"	27	0.33	1.800"	1.650"	S61000F	CS0	
1-1⁄4"	35	0.58	2.000"	2.250"	S61200F	CS0	
1-1⁄2"	41	0.85	2.175"	2.650"	S61500F	CS0	
2"	53	1.19	2.350"	3.210"	S62000F	CS0	











*45° Flex Connectors available in $\frac{1}{2}$ ", $\frac{3}{4}$ " and 1"

STAINLESS STEEL EXPLOSION PROOF (Type 316SS)





STAINLESS STEEL COUPLINGS

Stand	ard Cou	plings	gs (Type 316SS)		
Trade Size	Metric Size	Wt. (lbs)	A	Part Number	
1⁄2"	16	0.17	1.570"	S60500CP00	
3⁄4"	21	0.29	1.630"	S60700CP00	
1"	27	0.34	2.000"	S61000CP00	
1-¼"	35	0.51	2.050"	S61200CP00	
1-1⁄2"	41	0.61	2.063"	S61500CP00	
2"	53	0.90	2.125"	S62000CP00	
2-1⁄2"	63	1.87	3.190"	S62500CP00	
3"	78	1.93	3.250"	S63000CP00	
4"	103	3.97	3.540"	S64000CP00	
5"	129	5.96	3.970"	S65000CP00	
6"	155	9.94	4.270"	S66000CP00	





STAINLESS STEEL 3-PIECE COUPLINGS @

3-Piec	e Coupli:	(Union) (
Trade Size	Metric Size	Wt. (lbs)	Part Number
1⁄2"	16	0.44	S605003U00
3⁄4''	21	0.58	S607003U00
1"	27	0.94	S610003U00
1-1⁄4"	35	1.19	S612003U00
1-1⁄2"	41	1.47	S615003U00
2"	53	2.27	S620003U00
2-1⁄2"	63	3.09	S625003U00
3"	78	2.50	S630003U00
4"	103	6.44	S640003U00

(Union) (Type 316SS)



STAINLESS STEEL LINE TERMINATOR HUBS

LT Hubs		(Туре	316SS	
Trade Size	Metric	Wt. (lbs)	Part Number	
1⁄2"	16	0.19	S60500LT00	1
3⁄4''	21	0.25	S60700LT00	
1"	27	0.45	S61000LT00	
1-1⁄4"	35	0.67	S61200LT00	
1-1⁄2"	41	0.72	S61500LT00	
2"	53	1.08	S62000LT00	
2-1⁄2"	63	1.91	S62500LT00	
3"	78	2.43	S63000LT00	
4"	103	4.09	S64000LT00	

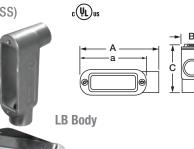
STAINLESS STEEL GROUNDING HUBS

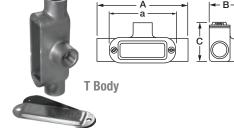
Grounding Hubs			(Type 316SS)	
Trade Size	Metric	Wt. (lbs)	Part Number	
1⁄2"	16	0.40	S60500LTV2	
3⁄4"	21	0.54	S60700LTV2	
1"	27	0.75	S61000LTV2	
1-1⁄4"	35	1.00	S61200LTV2	
1-1⁄2"	41	1.16	S61500LTV2	
2"	53	1.62	S62000LTV2	
2-1⁄2"	63	2.85	S62500LTV2	
3"	78	3.81	S63000LTV2	
4"	103	5.35	S64000LTV2	

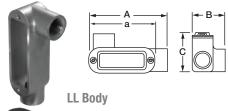


STAINLESS STEEL CONDUIT BODIES - FORM 8 STYLE NEMA4X (Type 316SS)

Trade Size	Wt. (lbs)	Cubic In.	Α	В	C	a	Part Number
1⁄2"	0.98	4"	4.970"	1.330"	2.330"	4.320"	S60500LB00
3⁄4"	1.25	7"	5.570"	1.570"	2.750"	4.950"	S60700LB00
1"	1.90	11"	6.500"	1.750"	3.050"	5.650"	S61000LB00
1-¼"	2.90	20"	7.500"	2.150"	3.630"	6.530"	S61200LB00
1-1⁄2"	4.30	35"	8.850"	2.560"	4.030"	7.810"	S61500LB00
2"	8.00	71"	11.360"	3.480"	4.460"	10.000"	S62000LB00
2-1⁄2"	13.25	157"	13.430"	4.650"	5.750"	12.000"	S62500LB00
3"	13.94	177"	13.560"	4.650"	5.800"	12.000"	S63000LB00
4"	29.50	380"	16.330"	5.850"	7.375"	14.630"	S64000LB00
	½" ¾" 1" 1-¼" 2" 2" 3"	½" 0.98 ¾" 1.25 1" 1.90 1-¼" 2.90 1-½" 4.30 2" 8.00 2-½" 13.25 3" 13.94	½" 0.98 4" ¾" 1.25 7" 1" 1.90 11" 1-¼" 2.90 20" 1-½" 4.30 35" 2" 8.00 71" 2-½" 13.25 157" 3" 13.94 177"	½" 0.98 4" 4.970" ¾" 1.25 7" 5.570" ¾" 1.25 7" 6.500" 1" 1.90 11" 6.500" 1-¼" 2.90 20" 7.500" 1-½" 4.30 35" 8.850" 2" 8.00 71" 11.360" 2-½" 13.25 157" 13.430" 3" 13.94 177" 13.560"	½" 0.98 4" 4.970" 1.330" ¾" 1.25 7" 5.570" 1.570" 1" 1.90 11" 6.500" 1.750" 1" 2.90 20" 7.500" 2.150" 1-½" 4.30 35" 8.850" 2.560" 2" 8.00 71" 11.360" 3.480" 2-½" 13.25 157" 13.430" 4.650" 3" 13.94 177" 13.560" 4.650"	½" 0.98 4" 4.970" 1.330" 2.330" ¾" 1.25 7" 5.570" 1.570" 2.750" 1" 1.90 11" 6.500" 1.750" 3.050" 1" 2.90 20" 7.500" 2.150" 3.630" 1-½" 4.30 35" 8.850" 2.560" 4.030" 2" 8.00 71" 11.360" 3.480" 4.460" 2-½" 13.25 157" 13.430" 4.650" 5.750" 3" 13.94 177" 13.560" 4.650" 5.800"	½" 0.98 4" 4.970" 1.330" 2.330" 4.320" ¾" 1.25 7" 5.570" 1.570" 2.750" 4.950" 1" 1.90 11" 6.500" 1.750" 3.050" 5.650" 1" 2.90 20" 7.500" 2.150" 3.630" 6.530" 1-½" 4.30 35" 8.850" 2.560" 4.030" 7.810" 2" 8.00 71" 11.360" 3.480" 4.460" 10.000" 2-½" 13.25 157" 13.430" 4.650" 5.750" 12.000" 3" 13.94 177" 13.560" 4.650" 5.800" 12.000"

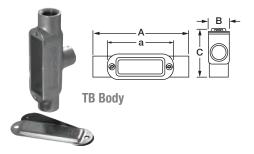








	a	
LR Body		
10		



*Cover, gasket and screws included with all models

	Trade Size	Wt. (lbs)	Cubic In.	A	В	C	а	Part Number
dy	1⁄2"	1.26	5"	5.620"	2.000"	2.030"	4.320"	S60500TE00
T Body	3⁄4"	1.86	9"	6.200"	2.330"	2.320"	4.950"	S60700TE00
	1"	2.50	13"	7.300"	2.650"	2.330"	5.650"	S61000TE00
	1-1⁄4"	3.50	24"	8.520"	3.190"	2.900"	6.530"	S61200TE00
	1-1⁄2"	5.00	35"	9.810"	3.580"	3.000"	7.810"	S61500TE00
	2"	9.82	77"	12.300"	4.700"	3.880"	10.000"	S62000TE00
	2-1⁄2"	14.32	160"	15.290"	6.200"	4.550"	12.000"	S62500TE00
	3"	15.00	177"	15.330"	6.280"	4.520"	12.000"	S63000TE00
	4"	30.00	382"	18.340"	7.610"	5.930"	14.630"	S64000TE00

	Trade Size	Wt. (lbs)	Cubic In.	Α	В	C	а	Part Number
dy	1⁄2"	1.04	4"	4.950"	2.150"	1.690"	4.320"	S60500LL00
. Body	3⁄4"	1.34	7"	5.590"	2.320"	1.950"	4.950"	S60700LL00
Η	1"	1.91	11"	6.480"	2.670"	2.250"	5.650"	S61000LL00
	1-1⁄2"	4.45	35"	8.940"	3.650"	3.040"	7.810"	S61500LL00
	2"	9.02	71"	11.170"	4.710"	3.860"	10.000"	S62000LL00

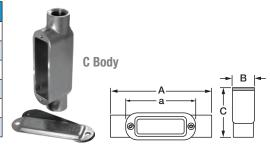
	Trade Size	Wt. (lbs)	Cubic In.	Α	В	C	a	Part Number
dy	1⁄2"	1.04	4"	4.950"	2.150"	1.690"	4.320"	S60500LR00
Body	3⁄4"	1.34	7"	5.590"	2.320"	1.950"	4.950"	S60700LR00
LR	1"	1.91	11"	6.480"	2.670"	2.250"	5.650"	S61000LR00
	1-1⁄2"	4.45	35"	8.940"	3.650"	3.040"	7.810"	S61500LR00
	2"	9.02	71"	11.170"	4.710"	3.860"	10.000"	S62000LR00

	Trade Size	Wt. (lbs)	Cubic In.	Α	В	C	а	Part Number
dy	1⁄2"	1.08	5"	5.690"	1.350"	2.500"	4.320"	S60500TB00
Body	3⁄4"	1.50	9"	6.270"	1.600"	2.720"	4.950"	S60700TB00
TB	1"	2.28	13"	7.320"	1.770"	3.100"	5.650"	S61000TB00
	1-1⁄2"	4.90	35"	10.400"	2.560"	4.290"	7.810"	S61500TB00
	2"	9.32	77"	12.300"	3.500"	4.640"	10.000"	S62000TB00

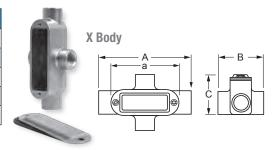
* Conduit bodies continued on page 13.

Calbrite[®]

	Trade Size	Wt. (lbs)	Cubic In.	Α	В	C	а	Part Number
dy	1⁄2"	1.15	5"	5.690"	1.330"	1.720"	4.320"	S60500CE00
C Body	3⁄4"	1.64	9"	6.280"	1.560"	2.020"	4.950"	S60700CE00
	1"	2.19	13"	7.330"	1.740"	2.020"	5.630"	S61000CE00
	1-1⁄4"	3.19	24"	8.520"	2.120"	2.630"	6.530"	S61200CE00
	1-1⁄2"	4.63	35"	10.500"	2.530"	2.740"	7.810"	S61500CE00
	2"	8.66	77"	12.300"	3.480"	3.550"	10.000"	S62000CE00



	Trade Size	Wt. (lbs)	Cubic In.	Α	В	C	а	Part Number
Body	1⁄2"	1.36	5"	5.640"	2.630"	2.050"	4.320"	S60500XB00
X Bo	3⁄4"	1.86	9"	6.200"	3.070"	2.300"	4.940"	S60700XB00
	1"	2.77	13"	7.300"	3.540"	2.330"	5.650"	S61000XB00
	1-1⁄2"	5.24	35"	9.810"	4.500"	3.060"	7.810"	S61500XB00
	2"	9.63	77"	12.250"	5.810"	3.700"	10.000"	S62000XB00



CALSTRUT™ STAINLESS STEEL STRUT Available in other sizes, styles and gauges upon request. Available in 10' lengths.

Slotted Stru				
Trade Size	Gauge	Туре	Part Number	
1- ⁵ /8" x 1- ⁵ /8"	12 ga	SS304	S45810ST58	
1- ⁵ /8" x ⁷ /8"	14 ga	SS304	S45810ST78	
1- ⁵ /8" x 1- ⁵ /8"	12 ga	SS316	S65810ST58	
1- ⁵ /8" x ⁷ /8"	14 ga	SS316	S65810ST78	



Solid Strut			
Trade Size	Gauge	Туре	Part Number
1- ⁵ /8" x 1- ⁵ /8"	12 ga	SS304	S45810SL58
1- ⁵ /8" x ⁷ /8"	14 ga	SS304	S45810SL78
1- ⁵ /8" x 1- ⁵ /8"	12 ga	SS316	S65810SL58
1- ⁵ /8" x ⁷ /8"	14 ga	SS316	S65810SL78



Back-To-Back Strut	

Trade Size	Gauge	Туре	Part Number
1- ⁵ /8" x 1- ⁵ /8"	12 ga	SS304	S45810SB58
1- ⁵ /8" x ⁷ /8"	14 ga	SS304	S45810SB78
1- ⁵ /8" x 1- ⁵ /8"	12 ga	SS316	S65810SB58
1- ⁵ /8" x ⁷ /8"	14 ga	SS316	S65810SB78



Post Base for Channel			
Trade Size	Туре	Part Number	
Fits $1-\frac{5}{8}$ " channel holes - $\frac{3}{4}$ " dia.	SS304	S45800PB00	
	SS316	S65800PB00	

STAINLESS STEEL FOOD GRADE CHANNEL

Wall Mount Channel is manufactured in type 304 12-gauge stainless steel. Available in 12", 24" & 120" lengths

SS304 Wall Mount Food Grade Channel							
12" Length Type 304 24" Length Type 304 120" Length Type 304							
Part Number Part Number Part Number							
S4FG12STWM	S4FG12STWM S4FG24STWM S4FG10STWM						

Trapeze Mount Channel is manufactured in type 304 12-gauge stainless steel. Available in 12", 24" & 120" lengths

SS304 Trapeze Mount Food Grade Channel				
12" Length Type 30424" Length Type 304120" Length Type 304Part NumberPart NumberPart Number				
S4FG12STTR	S4FG24STTR	S4FG10STTR		

Square Post Base for Channel		
Trade Size	Туре	Part Number
Fits 1-5/8" channel holes - 3/4" dia.	SS304	S45800PBSQ
	SS316	S65800PBSQ





14

STAINLESS STEEL STRUT 0 4-Ho

STAINLESS ST	FEEL STRUT &	FOOD GRADE CHANNEL ACCESSOR	IES (Type 316SS	5)
4-Hole Flat Ang	le Plate		Wall Spacers	
Hole Diameter	Part Number		Туре	Part Number
⁹ / ₁₆ "	S600004BF0	• • •	Standard	S60000WS00
			Heavy Duty	S60000WSHD
4-Hole Splice Pl				
Hole Diameter	Part Number			
⁹ / ₁₆ "	S60000PL4S			1
3-Hole Flat Ang	le Plate		L-Bracket	
Hole Diameter	Part Number		Part Number	-
⁹ / ₁₆ "	S600003BF0		S60000BRL0	
	I	•		
Cross Plate				
Hole Diameter	Part Number			
⁹ / ₁₆ "	S60000PLCR			1
Tee Plate			Hanger Rod	
	Dead Name have		Part Number	-
Hole Diameter	Part Number		S60000HR00]
⁹ / ₁₆ "	S60000PLTE	•		
4-Hole Angle Br	acket			
Hole Diameter	Part Number	0 0		
⁹ / ₁₆ "	S600004B00	0 0		
2-Hole Angle Br				
Hole Diameter	Part Number			/
9/16"	S600002B00			
Saddle Washers	;			
Hole Diameter	Part Number			
3/8"	S60300STSW			
1⁄2"	S60500STSW			
5/8"	S60600STSW			
Obernel Nute w	ith Cavina			
Channel Nuts w		and the second s		
Thread Diameter	Part Number	and a second		
¹ /4"-20" ³ /8"-16"	S60000CN11			
³ /8 [°] -10 [°]	S60000CN31	\leq		
⁵ /8"-11"	S60000CN41 S60000CN51	\leq		
7/8"-9"	S60000CN61	\bigcirc		
		7		
U-Fitting				
Hole Diameter	Part Number			
Fits 1-5/8" channel	S60000UF00			
holes - ⁹ /16" dia.				

STAINLESS STEEL CORD GRIP CONNECTORS

Cord Grip (Connectors		(Type 304SS)
Trade Size	Cable Range	Part Number	c (VL) us
1⁄2"	0.125" - 0.188"	S40501GR00	
1/2"	0.188" - 0.250"	S40502GR00	
1/2"	0.250" - 0.312"	S40503GR00	
1/2"	0.312" - 0.375"	S40504GR00	1
1/2"	0.375" - 0.438"	S40505GR00	4.3
1/2"	0.438" - 0.500"	S40506GR00	
1/2"	0.500" - 0.562"	S40507GR00	
1/2"	0.562" - 0.625"	S40508GR00	
3⁄4"	0.438" - 0.500"	S40701GR00	
3⁄4"	0.500" - 0.562"	S40702GR00	
3⁄4''	0.500" - 0.625"	S40703GR00	
3⁄4"	0.562" - 0.688"	S40704GR00	
3⁄4"	0.625" - 0.750"	S40705GR00	-
3⁄4"	0.688" - 0.812"	S40706GR00	1
1"	0.438" - 0.562"	S41001GR00	1
1"	0.500" - 0.562"	S41002GR00	1
1"	0.500" - 0.625"	S41003GR00	
1"	0.562" - 0.688"	S41004GR00	
1"	0.625" - 0.750"	S41005GR00	
1"	0.688" - 0.812"	S41006GR00	
1"	0.750" - 0.875"	S41007GR00	
1"	0.812" - 0.938"	S41008GR00	
1"	0.875" - 1.000"	S41009GR00	
1-1⁄4"	0.562" - 0.688"	S41201GR00	
1-1⁄4"	0.688" - 0.812"	S41202GR00	
1-1⁄4"	0.750" - 0.875"	S41203GR00	
1-1⁄4"	0.875" - 1.000"	S41204GR00	
1-1⁄4"	1.000" - 1.125"	S41205GR00	
1-1⁄4"	1.125" - 1.250"	S41206GR00	
1-1⁄4"	1.250" - 1.375"	S41207GR00	
1-1⁄2"	0.562" - 0.688"	S41501GR00	
1-1⁄2"	0.688" - 0.812"	S41502GR00	
1-1⁄2"	0.750" - 0.875"	S41503GR00	
1-1⁄2"	0.875" - 1.000"	S41504GR00	
1-1⁄2"	1.000" - 1.125"	S41505GR00	
1-1⁄2"	1.125" - 1.250"	S41506GR00	
1-1⁄2"	1.250" - 1.375"	S41507GR00	
2"	1.250" - 1.375"	S42001GR00	
2"	1.438" - 1.562"	S42002GR00	
2"	1.562" - 1.688"	S42003GR00	
2"	1.688" - 1.812"	S42004GR00	
2"	1.812" - 1.938"	S42005GR00	
2"	1.938" - 2.062"	S42006GR00	
2"	2.062" - 2.188"	S42007GR00	
2"	2.188" - 2.312"	S42008GR00	
2"	2.312" - 2.438"	S42009GR00	

•
1-1



Cord Grip (Connectors with N	Mesh
Trade Size	Cable Range	Part Number
1⁄2"	.188"250"	S40502GRWM
1⁄2"	.250"312"	S40503GRWM
1⁄2"	.312"375"	S40504GRWM
1⁄2"	.375"438"	S40505GRWM
1⁄2"	.438"500"	S40506GRWM
1⁄2"	.500"562"	S40507GRWM
1⁄2"	.562"625"	S40508GRWM
3⁄4"	.438"500"	S40701GRWM
3⁄4"	.500"562"	S40702GRWM
3⁄4"	.500"625"	S40703GRWM
3⁄4"	.562"688"	S40704GRWM
3⁄4"	.625"750"	S40705GRWM
3⁄4"	.688"812"	S40706GRWM
1"	.438"562"	S41001GRWM
1"	.500"562"	S41002GRWM
1"	.500"625"	S41003GRWM
1"	.562"688"	S41004GRWM
1"	.625"750"	S41005GRWM
1"	.688"812"	S41006GRWM
1"	.750"875"	S41007GRWM
1"	.812"938"	S41008GRWM
1"	.875" - 1.000"	S41009GRWM
1-1⁄4"	.562"688"	S41201GRWM
1-1⁄4"	.688"812"	S41202GRWM
1-1⁄4"	.750"875"	S41203GRWM
1-1⁄4"	.875" - 1.000"	S41204GRWM
1-1⁄4"	1.000" - 1.125"	S41205GRWM
1-1⁄4"	1.125" - 1.250"	S41206GRWM
1-1⁄4"	1.250" - 1.375"	S41207GRWM
1-1⁄2"	.562"688"	S41501GRWM
1-1⁄2"	.688"812"	S41502GRWM
1-1⁄2"	.750"875"	S41503GRWM
1-1⁄2"	.875" - 1.000"	S41504GRWM
1-1⁄2"	1.000" - 1.125"	S41505GRWM
1-1⁄2"	1.125" - 1.250"	S41506GRWM
1-1⁄2"	1.250" - 1.375"	S41507GRWM
2"	1.250" - 1.375"	S42001GRWM
2"	1.438" - 1.562"	S42002GRWM
2"	1.562" - 1.688"	S42003GRWM
2"	1.688" - 1.812"	S42004GRWM
2"	1.812" - 1.938"	S42005GRWM
2"	1.938" - 2.062"	S42005GRWM
2"	2.062" - 2.188"	S42007GRWM
2"	2.188" - 2.312"	S42007GRWM
2"	2.312" - 2.438"	S42009GRWM

(Type 304SS) c (UL) us

STAINLESS STEEL CORD GRIP CONNECTORS W/ MESH



STAINLESS STEEL DEVICE BOXES (1)

	FS Single (
\$	Size	Wt. (lbs)	Cubic In.	Part Number
3	3/4"	2.03	18"	S60700FS00

FDC Single Gang Boxes			
Size	Wt. (lbs)	Cubic In.	Part Number
3⁄4"	2.40	25"	S60700FDCS
1"	3.10	25"	S61000FDCS

FDCC & FSCC Single Gang Boxes				
Model	Size	Wt. (lbs)	Cubic In.	Part Number
FDCC	3⁄4"	2.50	25"	S60700FDCC
FSCC	3/4"	2 10	18"	S60700FSCC



FSCT & FDCT Gang Boxes					
Model	Size	Wt. (lbs)	Cubic In.	Part Number	
FDCT	3⁄4"	2.50	25"	S60700FDCT	
FSCT	3⁄4"	2.16	18"	S60700FSCT	

STAINLESS STEEL DEVICE BOX COVERS OF LONG



(Type 316SS) S = Shallow, D = Deep

FD Single Gang Box			
Size	Wt. (lbs)	Cubic In.	Part Number
3⁄4"	2.45	25"	S60700FD00



FDC D	ouble Gan		
Size	Wt. (lbs)	Cubic In.	Part Number
3⁄4"	3.52	45"	S60700FDCD
1"	4.02	45"	S61000FDCD



FDX & FSX Single Gang Boxes				
Model	Size	Wt. (lbs)	Cubic In.	Part Number
FDX	3⁄4"	2.60	25"	S60700FDX0
FSX	3⁄4"	2.22	18"	S60700FSX0



In-Use Covers		
Style	Size	Part Number
Single Gang	Shallow	S60000FVCS
Single Gang	Deep	S60000FVCD
Double Gang	Shallow	S60000FV2S



(2 Gang)

STAINLESS STEEL DEVICE BOX PLATES ()





One GFCI Receptacle (1 Gang) #S6071GPLTS

STAINLESS STEEL DEVICE BOXES, COVERS & PLATES

Calbrite[®]

STAINLESS STEEL WASHERS, NUTS & SCREWS (Type 316SS)

Locknuts		
Trade Size	Part Number	
1⁄2"	S60500LN00	
3⁄4"	S60700LN00	
1"	S61000LN00	
1-1⁄4"	S61200LN00	
1-1⁄2"	S61500LN00	
2"	S62000LN00	
2-1⁄2"	S62500LN00	
3"	S63000LN00	
4"	S64000LN00	



Grounding Locknuts		
Trade Size	Part Number	
1⁄2"	S60500LNWG	
3⁄4''	S60700LNWG	
1"	S61000LNWG	
1-1⁄4"	S61200LNWG	
1-1⁄2"	S61500LNWG	
2"	S62000LNWG	
2-1⁄2"	S62500LNWG	
3"	S63000LNWG	
4"	S64000LNWG	

Part Number

S60200HN00

S60300HN00

S60500HN00

S60600HN00

Part Number

S60200SW00

S60300SW00

S60500SW00

S60600SW00

Part Number

S60000HC00

Hex Head Cap Screws

Hex Nuts Trade Size

1⁄4"

³/8"

1⁄2"

⁵/8"

Square Washers

Trade Size

Trade Size

Various

1⁄4"

³/8"

1⁄2"

⁵/8"









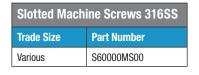














Sealing Locknuts		
Trade Size	Part Number	
1⁄2"	S60500LNWS]
3⁄4"	S60700LNWS	
1"	S61000LNWS	
1-1⁄4"	S61200LNWS	
1-1⁄2"	S61500LNWS	
2"	S62000LNWS	

\mathbf{O}
60 10

Standard Washers		
Trade Size Part Number		
1⁄4"	S60200WA00	
³ /8"	S60300WA00	
1⁄2"	S60500WA00	
⁵ /8"	S60600WA00	



Lock Washers		
Trade Size	Part Number	
1⁄4"	S60200LW00	
3/8"	S60300LW00	
1⁄2"	S60500LW00	
5/8"	S60600LW00	

Fender Washers		
Trade Size	Part Number	
¼" x 1"	S60200FW10	
1⁄4" x 1-1⁄4"	S60200FW12	
³ /8" x 1-¼"	S60300FW12	





STAI	NLESS STEE	L WASHERS,	, NUTS & SO	CREWS

STAINLESS STEEL CLAMPS (Type 316SS)

Split Ring Clamps		
Trade Size	Part Number	
1⁄2"	S60500SP00	
3⁄4"	S60700SP00	
1"	S61000SP00	
1-1⁄4"	S61200SP00	
1-1⁄2"	S61500SP00	
2"	S62000SP00	
2-1⁄2"	S62500SP00	
3"	S63000SP00	
4"	S64000SP00	



Right Angle Clamps		
Trade Size	Part Number	
1⁄2"	S60500RA00	
3⁄4"	S60700RA00	
1"	S61000RA00	
1-1⁄4"	S61200RA00	
1-1⁄2"	S61500RA00	
2"	S62000RA00	
2-1⁄2"	S62500RA00	
3"	S63000RA00	
4"	S64000RA00	

Right Angle Beam Clamp	
Trade Size Part Number	
1- ⁵ /8" x 1- ⁵ /8"	S60000RB00



Split Ring		
Trade Size	Description	Part Number
³⁄₀" x 1"	For Clamps ½" - 2"	S60301SPX0
³⁄8" x 2"	For Clamps ½" - 2"	S60302SPX0
³⁄₀" x 4"	For Clamps ½" - 2"	S60304SPX0
³⁄₀" x 6"	For Clamps ½" - 2"	S60306SPX0
½" x 2"	For Clamps 2-1/2" - 4"	S60502SPX0
½" x 4"	For Clamps 2-1/2" - 4"	S60504SPX0
½" x 6"	For Clamps 2-1/2" - 4"	S60506SPX0

ALCO.

Beam Clamps		
Trade Size Part Number		
1⁄4" - 20"	S60200BC00	
³ /8" - 16"	S60300BC00	
1⁄2" - 13"	S60500BC00	

ma



Strut Clamps		
Trade Size	Part Number	
1⁄2"	S60500SC00	
3⁄4''	S60700SC00	
1"	S61000SC00	
1-1⁄4"	S61200SC00	
1-1⁄2"	S61500SC00	
2"	S62000SC00	
2-1⁄2"	S62500SC00	
3"	S63000SC00	
3-1⁄2"	S63500SC00	
4"	S64000SC00	

(Also available in SS EMT)



Split Ring		
Trade Size Description		Part Number
³ /8"	For Clamps - ½" - 2"	S60300SPMP
1⁄2"	For Clamps - 2-1/2" - 4"	S60500SPMP







STAINLESS STEEL CLAMPS (Type 316SS)

Clamp Ba		
Trade Size	Part Number	
1⁄2"	S60500CB00	17 8
3⁄4"	S60700CB00	
1"	S61000CB00	



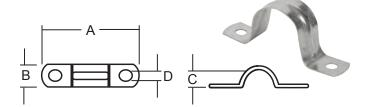
Clamp Back Spacers		
Trade Size Description Part Number		Part Number
1⁄2" - 1"	Universal Clamp Back Spacer	S60510CBSP



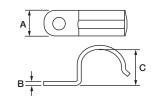
STAINLESS STEEL STRAPS AND HANGERS (Type 316SS)

2-Hole Straps		(Also Available in SS EMT)			
Trade Size	A	В	C	Bolt Hole	Part Number
1⁄2"	2.427"	0.627"	0.840"	1⁄4"	S605002S00
3⁄4''	2.925"	0.750"	1.050"	1⁄4"	S607002S00
1"	3.580"	0.750"	1.300"	1⁄4"	S610002S00
1-1⁄4"	4.440"	0.875"	1.660"	1⁄4"	S612002S00
1-1⁄2"	4.440"	1.240"	1.900"	1⁄4"	S615002S00
2"	5.290"	1.245"	2.370"	1⁄4"	S620002S00
2-1⁄2"	6.250"	1.250"	2.874"	1⁄4"	S625002S00
3"	7.190"	1.250"	3.500"	1⁄4"	S630002S00
4"	9.750"	1.250"	4.500"	1⁄4"	S640002S00

1-Hole Straps		(Also available in SS EMT)			
Trade Size	Α	В	C	Bolt Hole	Part Number
1⁄2"	0.750"	0.060"	0.840"	1⁄4"	S605001S00
3⁄4"	0.750"	0.080"	1.050"	1⁄4"	S607001S00
1"	0.750"	0.080"	1.300"	1⁄4"	S610001S00
1-1⁄4"	0.875"	0.100"	1.660"	1⁄2"	S612001S00
1-1⁄2"	0.880"	0.125"	1.900"	1⁄2"	S615001S00
2"	0.880"	0.125"	2.370"	⁹ / ₁₆ "	S620001S00
2-1⁄2"	1.250"	0.190"	2.874"	⁹ / ₁₆ "	S625001S00
3"	1.250"	0.190"	3.500"	⁹ /16"	S630001S00
4"	1.250"	0.190"	4.500"	⁹ / ₁₆ "	S640001S00







Conduit Hangers		
Trade Size	Part Number	
1⁄2"	S60500MH00	
3⁄4"	S60700MH00	
1"	S61000MH00	
1-¼"	S61200MH00	
1-1⁄2"	S61500MH00	
2"	S62000MH00	
2-1⁄2"	S62500MH00	
3"	S63000MH00	
4"	S64000MH00	

(Also available in SS EMT)



MISCELLANEOUS (Type 316SS)

Counter-Sunk Hex Plugs			
Trade Size	а	Part Number	
1⁄2"	0.375"	S60500CSHP	
3⁄4"	0.563"	S60700CSHP	
1"	0.625"	S61000CSHP	
1-1⁄4"	0.750"	S61200CSHP	
1-1⁄2"	1.000"	S61500CSHP	
2"	1.000"	S62000CSHP	
2-1⁄2"	1.000"	S62500CSHP	
3"	1.000"	S63000CSHP	
4"	1.000"	S64000CSHP	
5"	1.000"	S65000CSHP	
6"	1.000"	S66000CSHP	





Box Connectors		
Trade Size	Part Number	
1⁄2"	S60500CH00	
3⁄4"	S60700CH00	
1"	S61000CH00	
1-1⁄4"	S61200CH00	
1-1⁄2"	S61500CH00	
2"	S62000CH00	
2-1⁄2"	S62500CH00	
3"	S63000CH00	
4"	S64000CH00	





Face / Reducing Bushings				
Trade Size	Part Number			
3⁄4" x 1⁄2"	S60700FB05			
1" x ½"	S61000FB05			
1" x ¾"	S61000FB07			
1-¼" x ½"	S61200FB05			
1-¼" x ¾"	S61200FB07			
1-¼" x 1"	S61200FB10			
1-½" x ½"	S61500FB05			
1-½" x ¾"	S61500FB07			
1-½" x 1"	S61500FB10			
1-½" x 1-¼"	S61500FB12			
2" x ½"	S62000FB05			
2" x ¾"	S62000FB07			
2" x 1"	S62000FB10			
2" x 1-¼"	S62000FB12			
2" x 1-½"	S62000FB15			
2-½" x ½"	S62500FB05			
2-½" x ¾"	S62500FB07			
2-½" x 1"	S62500FB10			

Face / Reducing Bushings				
Part Number				
S62500FB12				
S62500FB15				
S62500FB20				
S63000FB05				
S63000FB07				
S63000FB10				
S63000FB12				
S63000FB15				
S63000FB20				
S63000FB25				
S64000FB05				
S64000FB07				
S64000FB10				
S64000FB12				
S64000FB15				
S64000FB20				
S64000FB25				
S64000FB30				

Threaded Conduit Caps				
Trade Size	Part Number			
1⁄2"	S60500CA00			
3⁄4"	S60700CA00			
1"	S61000CA00			
1-¼"	S61200CA00			
1-1⁄2"	S61500CA00			
2"	S62000CA00			
2-1⁄2"	S62500CA00			
3"	S63000CA00			
4"	S64000CA00			



Conduit Body Cover, Gasket & Screw Sets				
Trade Size	Part Number			
1⁄2"	S60500CG00			
3⁄4"	S60700CG00			
1"	S61000CG00			
1-1⁄2"	S61500CG00			
2"	S62000CG00			



* 5" & 6" Bushings available upon request *SS Hex Bushings also available

MISCELLANEOUS

Threaded Rod

iniouuou nou		
Trade Size	Type 304 Part Number	Type 316 Part Number
1⁄4"	S40212TR00	S60212TR00
3/8"	S40312TR00	S60312TR00
1⁄2"	S40512TR00	S60512TR00

* Sold in 12' Lengths

Escutcheon Plates/ Wall Flanges

Trade Size 1⁄2"

3⁄4"

1"

1-1⁄4"

1-1⁄2"

2-1⁄2" 3"

2"

4"



OD

3"

3"

3"

6"

6"

6"

6"

6"

6"

Part Number

S40500EP00

S40700EP00

S41000EP00

S41200EP00

S41500EP00

S42000EP00

S42500EP00

S43000EP00

S44000EP00

Rod Couplings					
Trade Size Part Number					
1⁄4"	S60200RC00				
³ /8"	S60300RC00				
1⁄2"	S60500RC00				
3⁄4"	S60700RC00				



Wedge Anchors			
Trade Size	Part Number		
Various	S60000WR00		



Drop-In Anchors					
Trade Size	Part Number				
1⁄4"	S60200DR00				
3/8"	S60300DR00				
1⁄2"	S60500DR00				
⁵ /8"	S60600DR00				
3⁄4"	S60700DR00				



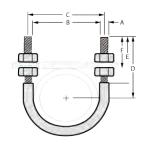
Floor Flanges Trade Size Part Number 1⁄2" S60500FF00 3⁄4" S60700FF00 1" S61000FF00 1-1⁄4" S61200FF00 1-1/2" S61500FF00 2" S62000FF00



s	(Figure 137 Style)	

Standard	U-Bolts		(Figure 137 Style)					
Trade Size	A	В	C	D	E	F	Wt. (lbs)	Part Number
1⁄2"	1⁄4"	0.950"	1.400"	2.750"	2.250"	2.313"	10	S60500UB00
3⁄4"	1⁄4"	1.250"	1.650"	2.500"	2.250"	2.219"	11	S60700UB00
1"	1⁄4"	1.375"	1.825"	2.750"	2.500"	2.094"	12	S61000UB00
1-¼"	³ /8"	1.750"	2.350"	3.000"	2.500"	2.031"	28	S61200UB00
1-1⁄2"	³ /8"	2.000"	2.700"	3.000"	2.500"	2.063"	29	S61500UB00
2"	3/8"	2.438"	2.813"	3.250"	2.500"	2.063"	32	S62000UB00
2-1⁄2"	1⁄2"	3.000"	3.875"	3.750"	3.000"	2.250"	73	S62500UB00
3"	1⁄2"	3.650"	4.500"	4.000"	3.000"	2.250"	79	S63000UB00
3-1⁄2"	1⁄2"	4.063"	4.563"	4.250"	3.000"	2.250"	82	S63500UB00
4"	1⁄2"	4.500"	5.375"	4.750"	3.000"	2.250"	50	S64000UB00





MISCELLANEOUS

Drain Plugs		
Trade Size	Part Number	
1⁄2"	S60500DP00	
3⁄4"	S60700DP00	
1"	S61000DP00	



Thread Covers	
Trade Size	Part Number
1⁄2"	S60500TC00
3⁄4''	S60700TC00
1"	S61000TC00
1-1⁄4"	S61200TC00
1-1⁄2"	S61500TC00
2"	S62000TC00



* Contact factory for 2-1/2" - 6" info



Trade Size	Part Number	Weight/100(lbs)
⁵ /8" X 8'	S40608RD00	850
⁵ /8" X 10'	S40610RD00	1060
³ /4" X 8'	S40708RD00	1200
³ /4" X 10'	S40710RD00	1500
1" X 8'	S41008RD00	2300
1" X 10'	S41010RD00	2700

	(L) (L)	
Grounding Bushings		
Trade Size	Part Number	
3⁄4''	S60700GB00	
1"	S61000GB00	



Pulling Elbows		H (F
Trade Size	Wt. (lbs)	Part Number
3⁄4''	0.31	S60700P900
1"	0.64	S61000P900



TUBING AND TUBE FITTINGS



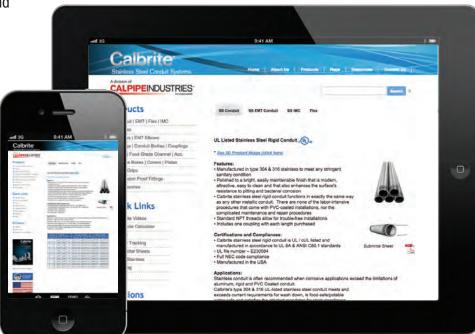
Available in 1/8" – 1" - Offering Includes:

Stainless steel Tubing, Male and Female Connectors, Straight and Reducing Unions, Ball and Needle Valves, Elbow and Tee Connectors, Caps and Plugs

ADDITIONAL RESOURCES

VISIT CALBRITE.COM:

- Quick and easy access to online catalog and brochures
- Educational resources and latest news
- Product videos
- Submittal sheets
- Price guide
- Rep locator
- Mobile friendly



ENVIRONMENTAL SUSTAINABILITY THE CALPIPE COMMITMENT

- Steel is the most recycled material in North America
- One ton of recycled steel saves 2,500 pounds of iron ore, 1,400 pounds of coal and 120 pounds of limestone
- In addition to manufacturing a fully recyclable product, Calbrite is committed to minimizing their carbon footprint by constantly implementing new environmental sustainable practices



Source: Steel Recycling Institute



INDUSTRIES SERVED

Food, Dairy & Beverage Industries Water & Wastewater Treatment Facilities Minina **Marine & Coastal Facilities Chemical Plants** Petrochemical Steel Mills **Offshore Platforms Breweries Cooling Towers** Transportation **Pharmaceuticals & Cosmetics Architectural & Structural Design Power Plants** Solar Farms Pulp and Paper Mills **Fertilizer Plants** and other corrosive & harsh environments

UL® / cUL® 6A, UL® / cUL® 1242A, UL® / cUL® 797A, UL® / cUL® 514A, UL® / cUL® 514B, UL® 1203, UL® 467, CSA C22.2, NEMA 4X, ANSI







Three USA Manufacturing Locations Keep America Working



CALBRITE OFFICES & DISTRIBUTION CENTER 6451 Northwinds Pkwy Hobart, IN 46342 (219) 844-6800 (800) 536-2248 (219) 844-6884 fax CALBRITE SERVICE CENTER 301 Mears Blvd., Ste. A Oldsmar, FL 34677 (219) 844-6800 (800) 536-2248 (219) 844-6884 fax