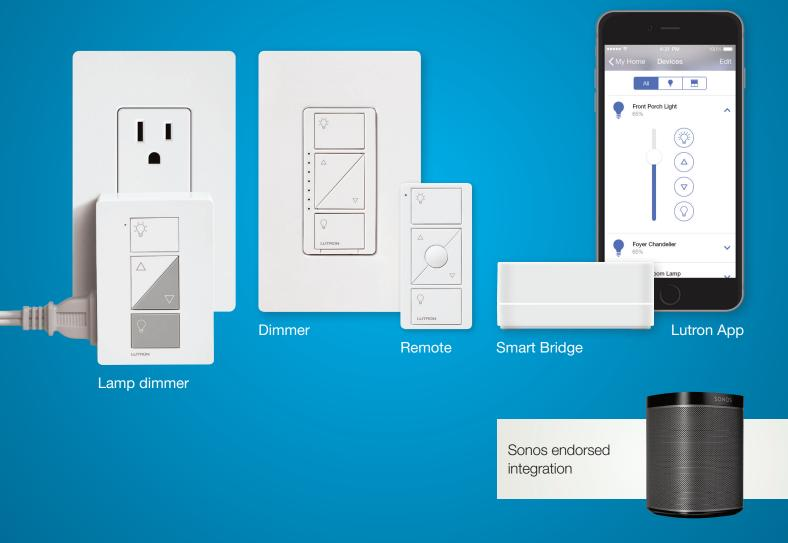
Caséta Wireless



# Discover the power of smart lighting





### Welcome to Caséta Wireless

### Why choose Caséta Wireless?

Save time and hassle on the job, while giving your customers the power of smart lighting.

### An easier 3-way

- No-neutral-required dimmer
- Mount remote on any surface without cutting holes
- · No wiring necessary for remote



### A smarter timer\*

- Set timer once and never have to reset it again
- Timer schedules automatically adjust when seasons change
- No reprogramming for daylight savings or power outages

\*Not only does the Smart Bridge provide a smarter timer, it also offers app control, and so much more. See pages 8–9 for details.

#### How to do it:

### Step 1 Install Caséta Wireless dimmer



...((...

Step 2 Mount Pico remote



How to do it: Step 1 Install Caséta Wireless dimmers



HIE.

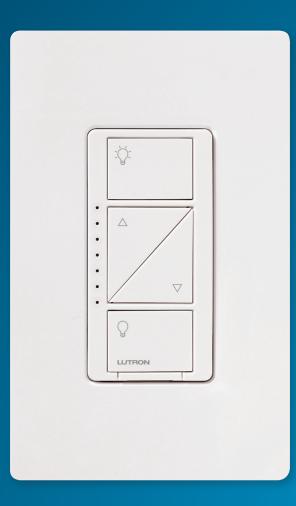
Step 2 Plug Smart Bridge into Wi-Fi router



Step 3

Download FREE Lutron App and program timed events







### ceiling lights

### **Dimmer**

- · Doesn't require a neutral wire ideal for retrofit or new construction
- No polarity for line or load wiring mistake-proof wiring
- Works with compatible dimmable LEDs (up to 150 W), and incandescent and halogen bulbs (up to 600 W)
- · Use Pico remotes for additional dimmers in multi-location dimming applications

### **Dimmer PRO**

- Works with approved dimmable LEDs (up to 250 W), and incandescent and halogen bulbs (up to 1000 W)
- Also works with MLV lighting (up to 1000 VA)
- · Compatible with Lutron LTE LED drivers, PHPM, and GRX-TVI interfaces
- Neutral wire optional (required for MLV and drivers/interfaces)
- · Use Pico remotes or existing toggle switches in multi-location applications



#### Caséta Wireless works with energyefficient, dimmable light bulbs


- UL Listed to dim over 500 different LED light bulbs. The list of compatible bulbs is available at **CasetaWireless.com**.
- Patent-pending technology ensures superior performance with dimmable LEDs, as well as halogen and incandescent bulbs. You can even use different light bulb types with the same dimmer.
- Questions about LED control? The Lutron LED Center of Excellence is the industry resource for LED control: 1.877.DIM.LED8 or LEDS@lutron.com.



Controls ELV, LED, and more.

### **Dimmer ELV+**

- Works with all load types
- · Favorite button for preset level on dimmer (matches Pico)
- 500 W ELV/INC/HAL
- 400 W MLV
- 250W LED
- Neutral wire required
- 10W minimum load
- · Use Pico remotes for additional dimmers in multi-location dimming applications





Controls wall and ceiling lights, as well as general purpose fans

### **Neutral switch**

- · Neutral wire required provides higher capacity and 10W minimum load or one LED bulb
- · Use Pico remotes or existing toggle switches in multi-location switching applications

### **Switch PRO**

- Dual voltage works in 120V and 277V applications
- · Doesn't require a neutral wire
- Minimum load cap included (for switching LED, CFL, and ELV loads)
- · Use Pico remotes or existing toggle switches in multi-location switching applications



### Lamp dimmer

- · Features two receptacles for simultaneous control of two lamps
- · Simply plugs into a standard wall receptacle
- Works with dimmable LEDs (up to 100 W)
- Also works with halogen and incandescent bulbs (up to 300 W)
- First lamp dimmer added to Smart Bridge acts as a Clear Connect range extender (limit one per system)

Use Pico mounted to a tabletop pedestal, clipped to a car visor, or mounted to a wall.



### **Pico remote control**

- Provides convenient remote control
- · Add a light switch without having to wire anything
- Battery powered features a 10-year battery life
- · Works with Caséta Wireless dimmers, switches, and wireless shades

### 4-button Pico remote control PRO

#### Choose from three options

- · 3-scene control create three different scenes, as well as turn all lights off
- · 2-group switch control control two groups of lights independently from one another
- Dimming control same functionality (full on/off and raise/lower) as standard Pico, but in a 4-button aesthetic

**Note:** light/shade and shade-only 4-button remotes also available. Visit **lutron.com/pico** for information on model numbers and engraving options.





Sonos endorsed integration and works with other select audio control systems.

### Pico remote control for audio

- · Controls any model Sonos speaker(s) from anywhere around your home
- · Play/pause, skip tracks, raise/lower volume, and select your favorite playlist or station
- Smart Bridge or Smart Bridge PRO required
- 10-year battery life



Works with Apple HomeKit

Apple<sub>®</sub> HomeKit technology provides an easy way to control your lights and shades via Siri<sub>®</sub>, from your iPhone®, iPad®, or iPod touch®.

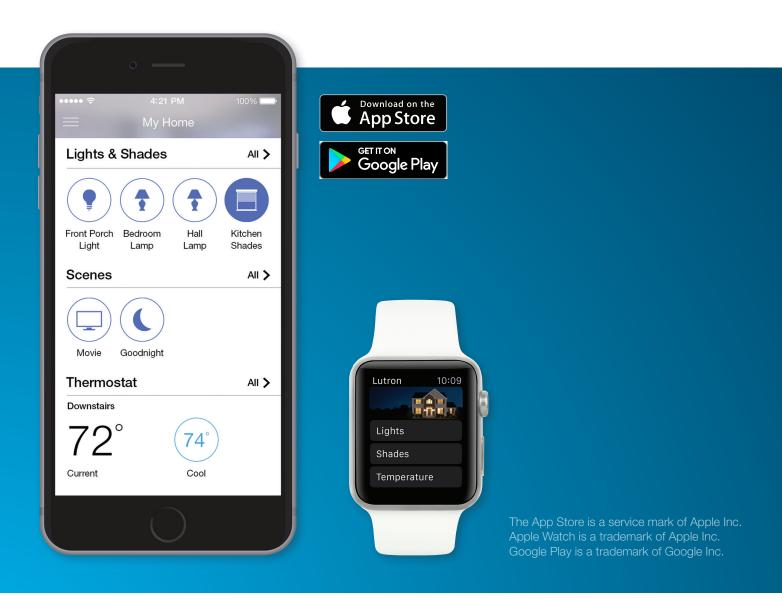


### **Smart Bridge**

- Enables control of lights, shades, and temperature using the Lutron App
- · Compatible with Caséta Wireless dimmers and switches, Lutron-Honeywell Wireless Thermostat, Nest Learning Thermostat, and select Honeywell® Wi-Fi Thermostats
- Easy to install; just plugs into your Wi-Fi router
- Uses Clear Connect wireless technology no callbacks

### Smart Bridge PRO

- Also compatible with Lutron Triathlon battery-powered shades and select styles of Sivoia QS Wireless shades
- Adds integration with third-party A/V remote controls and security systems



### **Lutron App**

- · Control individual lights, shades, and thermostats even when you're away from home
- · Add and schedule scenes to adjust lights and shades automatically
- · Receive notifications on your smart device if you've left lights on when you leave home
- · Tell Siri to turn lights off and close your shades just before bed, or dim the lights for movie time
- · Use the geofencing feature to automatically turn lights on as you arrive home/turn them off as you leave
- Create a lived-in look with the "Smart Away" feature, which allows you to pick several lights that will randomly turn on/off in the evenings when you're away.

### Expand your system

Caséta Wireless expands beyond lighting control. It works with other connected home solutions, such as shades, thermostats, ceiling fans, and even other manufacturer's apps.

### **Remote controlled shades**

Eliminate glare, create privacy, and help keep a room cool, all with one touch.



#### Lutron motorized shades

- · Battery-powered; batteries last 3-5 years
- Wireless, easy to install
- Cordless design
- · Available in roller or insulating honeycomb styles
- Triathlon shades and select styles of Sivoia QS Wireless shades compatible with Smart Bridge PRO only

# Sivoia QS

### Wireless thermostats

Control the comfort of your home from anywhere using the Lutron app and a wide range of compatible thermostats.



(available from Lutron)

#### Lutron-Honeywell Wireless Thermostat

- Remotely control the temperature in your home from the Lutron App
- 7-day programmable schedule
- · Large touchscreen display with backlight
- Precise comfort control of temperature and humidity
- The Lutron App is also compatible with the following:





ecobee



### **HomeKit-enabled ceiling fans** Conveniently adjust ceiling fans from the Lutron App or by using Siri. Turn them on and off, and change

speeds. And if the fan has a light attached to it, you can even adjust that, too — right from your phone.

#### Hunter Symphony and Signal ceiling fans

- 54" ceiling fans with either plastic (Symphony) or wooden (Signal) blades
- Both fans include an integrated light kit
- Whisperwind<sub>®</sub> motor delivers quiet, ultra-powerful air movement
- For additional product information visit hunterfan.com

Kunter

## Expand your system

### Additional smart home technology

Works with Apple HomeKit	<b>Apple<sub>®</sub> HomeKit™</b> The Smart Bridge contains Apple HomeKit technology, so you can use Siri <sub>®</sub> to control your lights and shades.
works with the <b>Google</b> Assistant	<b>Google Assistant</b> Get the lights with just your voice. Smart lighting control is now available through any Google Assistant-enabled device.
IFTTT	<b>IFTTT (If This Then That)</b> Create IFTTT recipes, such as lowering your shades if it's sunny, or turning off lights if the Nest thermostat is set to "Away" mode
logitech®	<b>Logitech Harmony</b> Dim lights, lower shades, and start a movie with one button press on Logitech Harmony hub-based remote controls or from the Harmony app.
works with nest	<b>Nest Protect smoke + CO alarm</b> When smoke or CO is detected your lights will turn on and your shades will open automatically to help you find your way
	Samsung SmartThings Control lights and shades from the Samsung SmartThings app, and create new routines to tie in other smart devices like locks, sensors, cameras, and more.
SONOS The Home Sound System	<b>Sonos</b> Control your Sonos Home Sound System from a Pico remote control for audio or from scenes in the Lutron App.
works with XFINITY Home	<b>XFINITY Home</b> Control your lights from anywhere using the XFINITY Home app.

### **Pro-level integration\***

#### Security

Automatically turn off lights and close shades when arming the security system before leaving for the day. Turn lights on and open shades when disarming the system when arriving home or in the event of an alarm.





### A/V

Combine all connected home solutions into one app. 1

	Control	Crestron Electronics, Inc.	
Rule Your Universe	The Experts in Digital Video Technology and Solutions"	<b>LAUNCH</b> PORT	
roomie	It's Under Control®	SAVANT	Control the Experience.

\*Smart Bridge PRO required for pro-level integration

### Ordering information

r PD-6WCL-XX-0 r PD-10NXD-XX-0 r PD-10NXD-XX-0	-C* Single pole/multi-location** 1000 W INC / HAL 250 W dimmable LED 1000 W INC / HAL 1000 VA MLV 434 MHz Single pole/multi-location** 500 W ELV / INC / HAL	120V~         No polarity for         line or load         wiring         120V~         Neutral         optional         120V~         Neutral         optional	\$112.00
r PD-10NXD-XX-	C* 150W dimmable LED 600W INC/HAL 434 MHz Single pole/multi-location** 250W dimmable LED 1000W INC/HAL 1000 VA MLV 434 MHz Single pole/multi-location** 500W ELV/INC/HAL 400W MLV 250W dimmable LED	No polarity for line or load wiring120V~ Neutral optional120V~ Neutral optional	
PD-10NXD-XX-	-C* 250W dimmable LED 1000W INC/HAL 1000VA MLV 434 MHz Single pole/multi-location** 500W ELV/INC/HAL 400W MLV 250W dimmable LED	Neutral optional 120V~ Neutral	\$112.00 \$170.00
r PD-5NE-XX-C*	* 500W ELV/INC/HAL 400W MLV 250W dimmable LED	Neutral	\$170.00
PD-6ANS-XX-0	C* Single pole/multi-location** 720W INC/HAL/ELV <sup>†</sup> 720VA MLV 6A LED/CFL <sup>†</sup> 3.6A general purpose fan 434 MHz	120V~	\$101.50
PD-5WS-DV-X	X* Single pole/multi-location** 600W INC/HAL/ELV <sup>†</sup> 600VA MLV 5A LED/CFL <sup>†</sup> 3A general purpose fan 434 MHz	120/277 V~ No neutral	\$101.50
Dimmer PD-3PCL-WH-	C Use with one or two lamps 100W dimmable LED 300W INC/HAL 434 MHz	120V~ Plugs into a standard receptacle	\$82.10
	PD-5WS-DV-X	PD-6ANS-XX-C*       6A LED/CFL <sup>†</sup> 3.6A general purpose fan       434 MHz         Single pole/multi-location**       600 W INC/HAL/ELV <sup>†</sup> 600 VA MLV       5A LED/CFL <sup>†</sup> 3A general purpose fan       434 MHz         Dimmer       PD-3PCL-WH-C         Use with one or two lamps       100 W dimmable LED         300 W INC/HAL       434 MHz         Uffix (at right).       White (MH)	PD-6ANS-XX-C*       6A LED/CFL <sup>†</sup> 120 V~         Single pole/multi-location**       Single pole/multi-location**       120/277 V~         PD-5WS-DV-XX*       Single pole/multi-location**       120/277 V~         No neutral       120/277 V~       No neutral         Dimmer       PD-3PCL-WH-C       Use with one or two lamps       120V~         Olimmer       PD-3PCL-WH-C       Use with one or two lamps       120V~         Mite (WH)       Light Almond (LA)       White/W

\*\* For multi-location applications, replace additional switches with Pico remote controls using wallplate brackets.

<sup>+</sup> Switching ELV, LED, CFL requires minimum load cap LUT-MLC (included)

Product	Name	Model Number	Specifications/Descriptions	Voltage	List Price
Remote Controls					All prices in CAD
Pico Rei	Pico Remote	PJ2-3BRL-WH-L01R (White)	3-button with raise/lower and light icon engraving 434 MHz		\$24.00
Ø	Control	PJ2-3BRL-LA-L01R (Light Almond)	Additional styles of Pico available. Please visit lutron.com/pico to view the full selection	3V 10mA*	\$24.00
Β	2-Button Pico Remote Control	PJ2-2B-GWH-L01 (White)	2-button with light icon engraving 434 MHz	3V 10mA*	\$28.90
		PJ2-4B-XX-L01P <sup>†</sup>	Dimming control 4-button with raise/lower and light icon engraving 434 MHz	3V 10mA*	\$28.50
4-Button Pico Remote Control <b>PRO</b>	PJ2-4B-XX-L21P <sup>†</sup>	2-group switch control 4-button with dual group light icon engraving 434 MHz	3V 10mA*	\$44.50	
		PJ2-4B-XX-L31P <sup>†</sup>	3-scene control 4-button with light icon scene engraving 434 MHz	3V 10mA*	\$44.50
Pico Rem Control fo Audio	Pico Remote	PJ2-3BRL-GWH-A02 (White)	3-button with raise/lower and audio icon engraving 434 MHz	3V 10mA*	\$62.00

\* Uses single CR 2032 battery (included)

<sup>+</sup> XX denotes gloss color suffix (at right). 4-button Pico remotes not available in White/Gray (WG).



Light Almond (LA) Black (BL)

White/Gray (WG)

# Ordering information

Product	Name	Model Number	Specifications/Descriptions	Voltage	List Price
Remote Co	Remote Control Accessories				
	Wallplate Bracket	PICO-WBX-ADAPT	Wallplate bracket allows for easy installation of a Pico remote control over an existing wallbox or directly on any wall surface		\$10.20
	Car Visor Clip	PICO-CAR-CLIP	Provides an easy way to attach a Pico remote control to your car's sun visor		\$10.30
		L-PED1-WH	Single pedestal – White		\$17.10
		L-PED1-BL	Single pedestal – Black		\$28.90
Dr	Tabletop	L-PED2-WH	Double pedestal — White		\$34.00
	Pedestals	L-PED2-BL	Double pedestal – Black		\$45.40
Str.		L-PED3-WH	Triple pedestal — White		\$114.10
		L-PED3-BL	Triple pedestal — Black		\$114.10
Smart Bridge and Smart Bridge PRO					All prices in CAD
	Smart Bridge with HomeKit technology	L-BDG2-WH-C	Smart Bridge allows control via the Lutron App or via Siri⊛	120V~ 5V== 300mA (power supply included)	\$126.00
	Smart Bridge <b>PRO</b> with HomeKit technology	L-BDGPRO2-WH-C	Smart Bridge PRO allows third- party integration and control via the Lutron App or via Siri	120V~ 5V==- 300mA (power supply included)	\$171.00
Thermostat					All prices in CAD
	Lutron- Honeywell Wireless Thermostat	L-HWLV2-WIFI	Up to 3 heat/2 cool heat pump or up to 2 heat/2 cool conventional Requires common wire connection	24V~	\$377.40
Motorized Shades					



Please visit lutron.com/triathlon

Product	Name	Model Number	Specifications/Descriptions	List Price
Kits				All prices in CAD
	1 Dimmer 1 Pico Remote 1 Wallplate	P-PKG1W-WH-C (White only)	<ul><li>(1) PD-6WCL-WH-C</li><li>(1) PJ2-3BRL-WH-L01R</li><li>(1) CW-1-WH (Claro wallplate)</li></ul>	\$91.30
	1 Lamp Dimmer 1 Pico Remote	P-PKG1P-WH-C (White only)	(1) PD-3PCL-WH-C (1) PJ2-3BRL-WH-L01R	\$91.30
	1 Pico Remote 1 Wallplate Bracket 1 Wallplate	PJ2-WALL-WH-L01C (White only)	<ul><li>(1) PJ2-3BRL-WH-L01R</li><li>(1) PICO-WBX-ADAPT</li><li>(1) CW-1-WH (Claro wallplate)</li></ul>	\$36.50
	1 Smart Bridge 1 Dimmer 1 Pico Remote 1 Wallplate	P-BDG-PKG1W-C (White only)	<ul> <li>(1) L-BDG2-WH-C</li> <li>(1) PD-6WCL-WH-C</li> <li>(1) PJ2-3BRL-WH-L01R</li> <li>(1) CW-1-WH (Claro wallplate)</li> </ul>	\$160.00
	1 Smart Bridge 2 Dimmers 2 Pico Remotes 2 Pedestals 2 Wallplates	P-BDG-PKG2W-C (White only)	<ul> <li>(1) L-BDG2-WH-C</li> <li>(2) PD-6WCL-WH-C</li> <li>(2) PJ2-3BRL-WH-L01R</li> <li>(2) L-PED1-WH</li> <li>(2) CW-1-WH (Claro wallplate)</li> </ul>	\$291.00
	1 Smart Bridge 2 Lamp Dimmers 2 Pico Remotes 2 Pedestals	P-BDG-PKG2P-C (White only)	(1) L-BDG2-WH-C (2) PD-3PCL-WH-C (2) PJ2-3BRL-WH-L01R (2) L-PED1-WH	\$291.00
PRO Kits	-	-	-	All prices in CAD
	1 Smart Bridge <b>PRO</b> 1 Dimmer 1 Pico Remote 1 Wallplate	P-BDGPRO-PKG1W-C (White only)	<ul> <li>(1) L-BDGPRO2-WH-C</li> <li>(1) PD-6WCL-WH-C</li> <li>(1) PJ2-3BRL-WH-L01R</li> <li>(1) CW-1-WH (Claro wallplate)</li> </ul>	\$228.00
	<ol> <li>Smart Bridge <b>PRO</b></li> <li>Pico Remotes for Audio</li> <li>Pedestals</li> <li>Wallplate Bracket</li> <li>Wallplate</li> </ol>	P-BDGPRO-PKG3AWC (White only)	<ul> <li>(1) L-BDGPRO2-WH-C</li> <li>(3) PJ2-3BRL-GWH-A02</li> <li>(2) L-PED1-WH</li> <li>(1) PICO-WBX-ADAPT</li> <li>(1) CW-1-WH (Claro wallplate)</li> </ul>	\$430.00
				Lutron   17



©, Caséta, Claro, Clear Connect, Lutron, Pico, Sivoia, and Triathlon are trademarks of Lutron Electronics Co., Inc., registered in the U.S. and other countries.

CasetaWireless.com

Lutron Electronics Co., Inc., 7200 Suter Road, Coopersburg, PA 18036-1299

Customer Assistance Online: lutron.com/help | Email: support@lutron.com | Phone: 1.844.LUTRON1 (588.7661) – includes 24/7 technical support © 05/2017 Lutron Electronics Co., Inc. | P/N 367-2499/CA REV M



